Agent Portal Instructions

Creating an account

Step 2


To create an account, you will need your broker ID number. This number is provided to you by an APC Agent Support team member. You can request the ID number by email at <u>APCAgentSupport@ushealthandlife.com</u> or by calling 844-828-5968.

Go to secure.healthx.com/ascenion.broker

Click the "Create account" button.

Username	
Password	
	\frown
Sign in	Create account
Forgot your username or password? Online services	

After reading the license agreement, you will need to click the "Accept" box and then the "Next" button.



Enter the broker ID provided to you in the Contact ID box followed by your first and last name in the appropriate boxes.

Please fill out all of the information on this form to validate your account.	
Contact ID	
First Name	
Last Name	
Cancel	Previous

**Note: Your name must match what was submitted on your W-9 form. Click the "Next" button.

Create a unique username.

**Note: If you had a previous portal account with us, you will need to use a different username.

Then enter your email address and password.

The password must be at least eight (8) characters in length and can use alpha numeric and only the following special characters: $\sim!@#$ %^&*.\?/

Select three security questions and supply the answer. Click the "Next" button.

Step 3	
Set up your username, password and security questions.	
Password: Must be at least 8 characters in length; and can use alpha numeric and the following special characters:!#\$%&*@~^\?/	
Username	
E-mail Address	
Confirm E-mail Address	
Password	
Confirm Password	
Committeessword	
Security Question 1	
Select Question V	
Security Question 2	
Security Question 3	
Select Question V	
Cancel	Previous

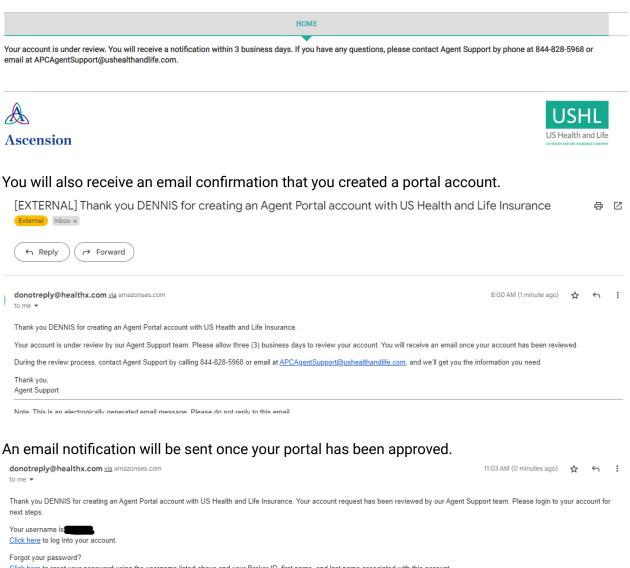
Please be sure to confirm that the displayed information below is correct. If it is not, please contact APC Agent Support.

Please confirm the information below is correct and press "Finish" to complete your registration	
Contact Information	
Your Name: Address: City: State: Zip	
Account Information	
Username: E-mail Address:	
Cancel Finish	Previous

Click the "Finish" button.

A confirmation message will appear on your screen..

Ascension Personalized Care



Click here to reset your password using the username listed above and your Broker ID, first name, and last name associated with this account.

Questions or need some guidance? We're here to help. Contact Agent Support by calling 844-828-5968 or email at <u>APCAgentSupport@ushealthandlife.com</u>, and we'll get you the information you need.

Thank you, Agent Support

Note: This is an electronically generated email message. Please do not reply to this email.

Once approved you can log into your portal account.

0

PROFILEV2

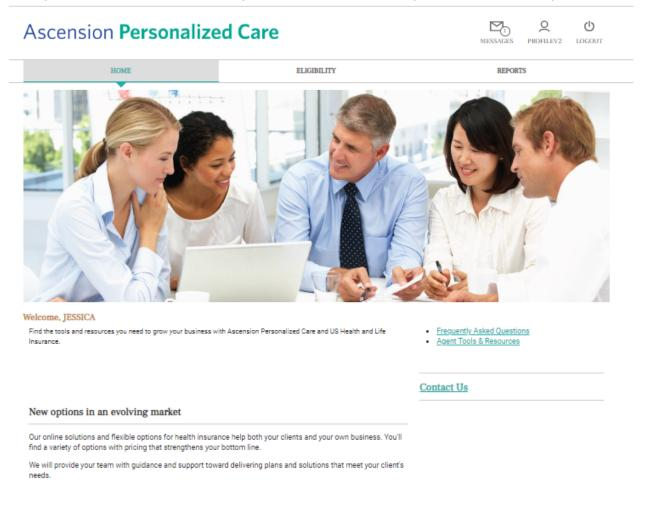
MESSAGES

ധ

LOGOUT

Portal capabilities

Once your access has been granted you will be able to log into your account to view your clients.



Learn about our plans

There are a few quick links on the landing page that will take you to the corresponding pages on our website, <u>ascensionpersonalizedcare.com</u>.

Click the Eligibility tab at top of the screen to view your clients.

Ascension Personalized Care	MESSAGES PROFILEV2 LOGOUT		
HOME	REPORTS		
overages and benefits			
To search for a Member using the Basic Search, select the option to search by Member ID or SSN			
If entering multiple Member IDs or SSNs, separate each one with a comma Cilck on the "Search" button.			
To list all Members and any dependents, click on "View All Members".			
To search for a Member using the Advanced Search, enter:			
"Group" to list all Mambers and any dependents. You must enter at least one group number "Last Name" and "Group" to search for a specific Member. You can also enter the "First Name" and/or "Date of Birth" Olick on the "Search" button			
Any Member(s) found will be listed below. To review the current eligibility status for a specific Member, click on the Member's Name.			
Eligibility			
asic Search O Search By Member ID ✔ Separate values by commas			
dvanced Search 🖲			
Search View all Eligible Member			

If you know the member ID number you can enter it in the box, or you can click the "View all Eligible Members" link.

When viewing all memb	ers, you can click the column headers to sort the information.

Name	Member ID	Group	Date of Birth	Status
ACI REA	7 10	ACAINDVEX	4,	Active
BA	7	ACAINDVEX	1. 0	Active
<u>e xe</u>	7	ACAINDVEX	1	Active
BR AIE	7	ACAINDVEX	2 13	Active
BKA	1 32	ACAINDVEX	λ 1	Active
CC	7. 15	ACAINDVEX	£ 8	Active
<u>DI</u>	: 70	ACAINDVEX	24	Active
<u>GL ZLLE</u>	7: 32	ACAINDVEX	8, 8	Active
G. AS	7	ACAINDVEX	1. 2	Active
<u>G HN</u>	77 32	ACAINDVEX	2/ .7	Active

To view more detailed information, click the member's name. Please note: Dependents do appear in the list view. A dependent can be identified by their member suffix that follows the ID number (ex. -01, -02).

	HOME	EI	JGIBILITY		REPORTS	
<u>< Back</u> Bi			•		Collapse all	Print View
/iew all family memb	\geq			Member No: 7. DOB: 1.,	42	
Group Details						
Subscriber						
Member:	Billion Drive J/N	Group Name:	US HEALTH AND I	LIFE INDIVIDUAL EXCHANGE		
Member ID:	77 12	Group Number:	ACAINDVEX			
Status:	Active					
Coverages						
MED - MEDICAL						
Current Benefit Effec	tive Date	12/01/2022	Termination	Date	Tier	
Plan		MACKS001	Class		Volume	\$0.00
RXD - PRESCRIPTION	I DRUG					
Current Benefit Effec	tive Date	12/01/2022	Termination	Date	Tier	
Plan		RACKS001	Class		Volume	\$0.00
Accumulators						
E E - In Network			Met	Amount		
ACA OUT OF POCKE	TMAXIMUM		\$0.00	\$9,100.00		
ACA OUT OF POCKE	T MAXIMUM		\$0.00	\$9,100.00		
INN TIER 1 DEDE			\$0.00	\$9,100.00		
INN TIER 1 DEDE			\$0.00	\$9,100.00		
Family - In Network			Met	Amount		
ACA FAMILY OUT OF	POCKET MAXIMUM		\$0.00	\$18,200.00		
ACA FAMILY OUT OF	POCKET MAXIMUM		\$0.00	\$18,200.00		
INN TIER 1 DEDE			\$0.00	\$18,200.00		

You can see any dependents tied to the subscriber by clicking the "View all family members" link.



Report tab - coming soon

Ascension Personalize	MESSAGES PROFILEV2 LOGOUT	
HOME	ELIGIBILITY	REPORTS